







## COMPANY PROFILE **LEGRAND**



For more than 60 years, Legrand has been supplying integrated solutions for lighting, heating, energy, network and access management in buildings.

The core business of the Group is to design, develop, and sell electrical and digital systems that are both simple and innovative, for better communication, tighter security, and improved comfort and convenience in buildings. Legrand is more than ever looking to the future. The video door entry system range is made by BTicino, a brand of the Legrand Group.

#### AN ACTIVE INTERNATIONAL PRESENCE

Asia, Middle East and Pacific: Australia / China / Hong-Kong / India / Indonesia / Iran / Kazakhstan / Lebanon / Malaysia / New Zealand / Philippines / Qatar / Saudi Arabia / Singapore / South Korea / Syria / Thailand / United Arab Emirates / Uzbekistan / Vietnam / The Americas: Brazil / Canada / Chile / Colombia / Costa Rica / Mexico / United States / Venezuela / Europe and Africa: Algeria / Austria / Belarus / Belgium / Bosnia-Herzegovina / Bulgaria / Croatia / Czech Republic / Denmark / Egypt / Estonia / France / Germany / Greece / Hungary / Ireland / Italy / Libya / Lithuania / Morocco / Netherlands / Poland / Portugal / Romania / Russia / Serbia and Montenegro / Senegal / Slovakia / Slovenia / South Africa / Spain / Switzerland / Tunisia / Turkey / Ukraine / United Kingdom

Active in 180 markets.

Over 90 branches.

Over 4.600 active patents.

Over 17.000 hours/year dedicated

to training employees on environmental issues.

5% of revenue invested in r&d.

**50%** of sales generated with products added to the catalogue less than 5 years ago.

37% of total investments dedicated

to the development of new products and solutions.

Over 170.000 products in the catalogue.

More than **38.200** employees

throughout the world.

Over **4 billion** electrical devices installed throughout the world.

Legrand

world leader in digital and electrical infrastructures, of which BTicino is the leader in Italy.





# IP SYSTEM FOR THE BEST PERFORMANCE

The ideal solution for large multiple-dwelling projects, able to guarantee high performance, long distances and high video signal quality.





Wide range of products with flexible and scalable solutions to satisfy every building needs.

#### MAIN PERFORMANCES AND FUNCTIONALITIES

**Multichannel:** for simultaneous conversations (no busy lines);

**High definition video quality:** up to 1280 x 720;

**Technology:** IP protocol (SIP/TCP);

Cables: FTP and UTP (CAT5 - CAT5E - CAT6) - Fiber optic

Configuration: easy and quick configuration with dedicated software;

Integration: Onvif IP Cameras, Lift control, Alarm sensors;

**App Home + Security:** incoming calls answering and door locks activation by smartphone.

☐ IP SYSTEM CATALOGUE 5
☐ LEGRAND.CO.IN



## MULTIPLE WAYS TO CALL THE APARTMENT







- 1. STANDARD CALL
  Area-Building-Riser
  Floor-Apartment
- 2. ALPHANUMERIC CALL
  Create codes
  with numbers and letters
- 3. ADDRESS BOOK
  With contact list
  (touch displays only)

## MULTIPLE WAYS TO ACCESS THE BUILDING



- 1. FACE RECOGNITION
- 2. FINGERPRINT
- 3. RFID CARD AND BADGE
- 4. ACCESS CODE
- 5. SMARTPHONE









6 IP SYSTEM CATALOGUE 7
LEGRAND.CO.IN

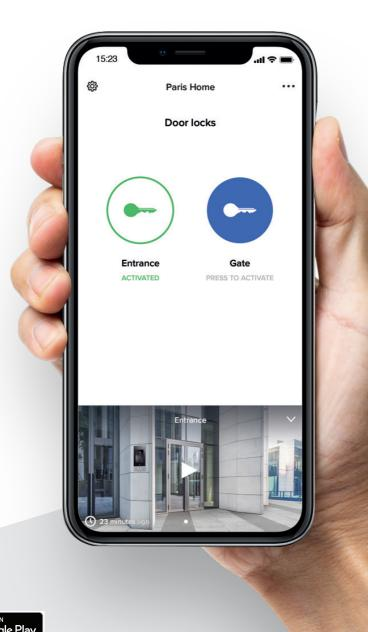




## ALWAYS AWARE WITH THE **HOME + SECURITY APP**


#### THE BEST APP FOR A SAFE HOME

Alerts and notifications for incoming calls, motion and people detection, event information and door lock management with a simple and intuitive interface.





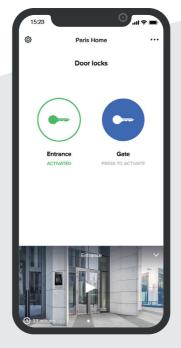
INCOMING CALL
Receive notification
when someone is calling



**SEE WHO'S CALLING**Answer the call and open the gate for the courier



CHECK EVENTS
Check who called you and if they left you a message



QUICK ACTIONS

- Activate the electrical door locks
- Call home / Intercom
- Activate the cameras
- Manage the answering machine

Home + Security
The best App
for a safe home.

8 IP SYSTEM CATALOGUE 9

LEGRAND.CO.IN



## **INTEGRATIONS**

#### **INTEGRATE WITH ONVIF IP CAMERAS**

From the Guard Station it is possible to monitor all the common area IP cameras, while from the indoor units, the resident can monitor private and common area Onvif IP cameras.







#### INTEGRATE WITH LIFT CONTROL

Thanks to the access control function, visitors are taken directly to the floor of the called apartment while residents can call the lift from the indoor unit or when entering the building.








**NOTE:** integration to be performed through Lift Control interface (375010), Lift Control protocol translator and dedicated software.



10 & 7 INCHES

## **PREMIUM TOUCH SCREEN INDOOR UNITS**



- High-end and elegant design
- User friendly interface with icons
- Homepage with main functions, favorites, notifications and info
- Security functions (SOS pushbutton and possibility to connect up to 8 alarm sensors);
- Flashing LED for notifications
- Wall mounted installation



10inch touch display



7inch touch display

#### **ADVANCED FEATURE**

- Indoor camera for video intercom call between apartments and quard station.
- App Home + Security: incoming calls and door locks activation by smartphone.





10inch touch display with camera



7inch touch display with camera

12 IP SYSTEM | CATALOGUE | 13 ⊕ LEGRAND.CO.IN



7 INCHES

## STANDARD TOUCH SCREEN INDOOR UNITS



- MAIN FEATURESDiscrete design
- User friendly interface with icons
- Homepage with main functions, favorites, notifications and info
- Security functions (possibility to connect up to 8 alarm sensors);
- Wall mounted installation.



7inch touch display Black finish



7inch touch display Champagne Gold finish



LIVE THE ADVANTAGE

7inch touch display Mirror finish

#### **ADVANCED FEATURE**

App Home + Security: incoming calls and door locks activation by smartphone.



14 IP SYSTEM CATALOGUE 15

LEGRAND.CO.IN



## TOUCH SCREEN ENTRANCE PANELS

WITH 10 INCH TOUCH DISPLAY





#### **MAIN FEATURES**

- Modern interaction thanks to the wide touch display
- Different calling mode
- Customizable graphic advertisement carousel and info
- Flush mounted installation

#### **ADVANCED FEATURE**

3D Face recognition with liveness sensor



Entrance panel with code, card and badge reader



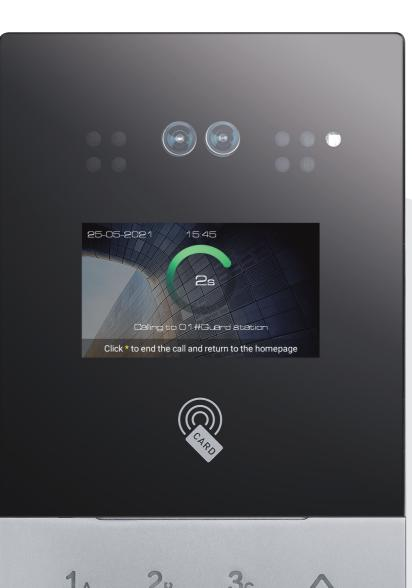
Entrance panel with code, card - badge - fingerprint reader and face recognition






## KEYPAD ENTRANCE PANELS

WITH 4,3 INCH DISPLAY AND KEYPAD





0 00 IP54

*↑*~ IK07



Entrance panel with code, card and badge reader



Entrance panel with code, card - badge - fingerprint reader and face recognition

#### **MAIN FEATURES**

- More traditional interaction thanks to the keypad
- Different calling modes
- Flush mounted installation

#### **ADVANCED FEATURE**

3D Face recognition with liveness sensor





## SMALL ENTRANCE PANELS

WITH 4,3 INCH TOUCH DISPLAY



Suitable as building and single apartment entrance panel.

#### **MAIN FEATURES**

- Different call modes
- Direct call to guard station
- RFID card and badge reader
- Face recognition
- Code

#### **BUILDING**



#### VILLA



#### **DIRECT CALL**







#### SINGLE APARTMENT



#### **COMMON AREA**



#### **SUITABLE FOR INDOOR INSTALLATIONS**

Ideal as single apartment entrance panel and to access common areas in residential buildings.

#### **MAIN FEATURES**

- Direct call to the apartment
- Direct call to the guard station
- RFID card and badge reader







## **GUARD STATION**


High resolution video table-top guard station.

10" full touch LCD display with icons menu and handset.

It manages incoming calls: from the entrance panels with the possibility to transfer the calls to the indoor units or other guard stations. From the touch display, it is possible to see the call and alarm history, monitor alarm records and SOS calls from indoor units, monitor IP cameras installed in the common areas and entrance panel cameras.



### CALL FROM THE ENTRANCE PANEL







EMERGENCY AND GENERIC ALARM PROCESSING









COMMUNICATION & SYSTEM MANAGEMENT WITH MULTIPLE GUARD STATIONS



**USER FRIENDLY INTERFACE** 

#### **ACCESSORIES**

Power supply 100-240 V with metal box; can be operate as an auxiliary power supply. Protected against short circuits: in case of DC output short circuit, the device will switch to protected mode. Wall-mounted installation.

#### PoE (Power over Ethernet) switch

with 10 / 100 Mbps, 8 PoE ports and 1 non-POE port uplink, and 24 V-100 W power supply. The PoE port is used for network communication and as power supply. DIN mounted installation (total of 14 DIN modules).

### Server DES (Door Entry System) with configuration software

Must be installed in the building under the VLAN Network of the DES IP System to create, configure and update the entire installation.

#### USB Key for face registration

To be inserted on DES Server to enable face registration and to provide access mode for face recognition.



IN THE STATE OF TH



DIN PoE switch

Server DES





#### **CONFIGURATION BY SOFTWARE**

Dedicated software for system configuration, which allows to create the topology of the installation, set devices parameters and easily associate all devices with a scan tool, making the installation process error-proof.



## SETUP of the COMMUNITY

network and general information

SYSTEM TOPOLOGY CREATION and device association

### SETUP of ALL PARAMETERS

to customize the installation

Additionally, diagnostics, maintenance and updates can be performed using the web pages, connecting a normal PC to the site server DES.



The label on the devices allows to associate them in the topology using a scan tool in a very easy and quick way. The system will then print a label, with all the position information, to be attached to the packaging. This will guarantee error-proof installation.

#### **DAILY MANAGEMENT**

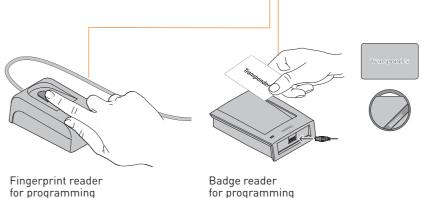
Using a normal computer, the Guard Station operator can open the software (installed on the site server), through web pages and registers update and modify residents' information and other details, including fingerprints, faces, badges and cards. It is also possible to send messages to indoor units, and change and update advertising carousel and screensavers on the entrance panels.



Registration, modification and update of the RESIDENT'S INFO

## ALARMS Management & history

Sending
MESSAGES
& INFO to the
apartments



| IP SYSTEM | CATALOGUE | 25



#### THE MAIN DEVICES

ENTRANCE PANELS	10inch TOUCH DISPLAY		4.3inch DISPLAY WITH KEYPAD		SMALL ENTRANCE PANELS	
	374000	374002	5. 25. 3s. A. A. S. 6s. V. 7s. 8s. 8s. cs. V. 7s. 8s. 8s. cs. V. 7s. 8s. 7s. 2s. 2s. 2s. 2s. 2s. 2s. 2s. 2s. 2s. 2	1. 2. 3. A. A. 4. 5. 6. V. 7. 5. 8. m	374004	374005
Colour video	•	•	•	•	•	•
Finishes / Colours	Grey	Grey	Grey	Grey	Grey	Grey
Flush mounted installation	With accessory BT-375007	With accessory BT-375007	With accessory BT-375006	With accessory BT-375006	With accessory BT-375008	With accessory BT-375009
Capacitive button call			•	•	•	
Touch display	•	•				•
Keypad			•	•		
Direct call to apartment	•	•			•	•
3D Face recognition	•		•			•
Fingerprint reader	•		•			
RFID Badge reader	•	•	•	•	•	•
Protection index	IP54	IP54	IP54	IP54	IP54	IP54
Protection index against mechanical	IK07	IK07	IK07	IK07	IK07	IK07

#### **ENTRANCE PANELS - CATALOGUE**



374000











374004	37

Item	VIDEO ENTRANCE PANELS	Item	VIDEO ENTRANCE PANELS	
374000	Video entrance panel with 10" touch display, double face recognition camera, fingerprint reader and badge reader for access control functions.  From the touch display, it is possible to make calls to the apartments and the guard station and enter the access code to release the lock. Configuration of different calling modes:  - Apartment code (Area - Building - Riser - Floor - Apartment)  - Numeric or alphanumeric codes for residents  - Address book with contact list Enter the settings menu with a specific code for maintenance and for managing the settings (e.g. backlight brightness, ring volume, speaker volume, touch volume, screensaver time). Possibility to upload customized screensavers and advertisements using the configuration software.  The entrance panel can be PoE (power over Ethernet) powered, or directly powered using power supply 375005. Flush mounted installation using the dedicated box (A)-375007.	374003	Video entrance panel with 4.3" display, keypad with numbers and letters (A-I) and badge reader for access control functions.  Using the keypad, it is possible to make calls to the apartments and the guard station and enter the access code to release the lock. Configuration of different calling modes:  - Apartment code (Area - Building - Riser - Floor - Apartment)  - Resident's alphanumeric code Enter the settings menu with a specific code for maintenance and for managing the settings (e.g. backlight brightness, ring volume, speaker volume, touch volume, screen saver time). Possibility to upload customized screensavers and advertisements using the configuration software.  The entrance panel can be PoE (power over Ethernet) powered, or directly powered using power supply 375005. Flush mounted installation using the dedicated box (B)-375006.	
374002 Video entrance panel with 10" touch display and badge reader for access control functions.  From the touch display, it is possible to make calls to the apartments and the guard station and enter the access code to release the lock. Configuration of different calling modes:		374004	Small video entrance panel for indoor installation with badge reader and key for indoor unit and guard station call The small video entrance panel can be PoE (power over Ethernet powered, or directly powered using power supply 375005. Flush mounted installation using the dedicated box (C)-375008	
	<ul> <li>Apartment code (Area - Building - Riser - Floor - Apartment)</li> <li>Numeric or alphanumeric codes for residents</li> <li>Address book with contact list</li> <li>Enter the settings menu with a specific code for maintenance and for managing the settings (e.g. backlight brightness, ring volume, speaker volume, touch volume, screensaver time). Possibility to upload customized screensavers and advertisements using the configuration software.</li> <li>The entrance panel can be PoE (power over Ethernet) powered, or directly powered using power supply 375005. Flush mounted installation using the dedicated box (A)-375007.</li> </ul>		Small video entrance panel with 4.3" vertical touch display, face recognition and badge reader for access control functions.  From the touch display, it is possible to make calls to the apartments and the guard station and enter the access code to release the lock. Configuration of different calling modes:  - Apartment code (Area - Building - Riser - Floor - Apartment)  - Numeric or alphanumeric codes for residents  - Address book with contact list  Settings menu for maintenance and for managing settings	
374001	Video entrance panel with 4.3" display, keypad with numbers and letters (A-I), double face recognition camera, fingerprint reader and badge reader for access control functions. Using the keypad, it is possible to make calls to the apartments and the guard station and enter the access code to release the lock.  Configuration of different calling modes:  - Apartment code (Area - Building - Riser - Floor - Apartment)		(e.g. backlight brightness, ring volume, speaker volume, touch volume, screensaver time). Possibility to upload customized screensavers using the configuration software. This device can be PoE (power over Ethernet) powered, or directly powered using power supply 375005. Flush mount installation using the dedicated box (D)-375009.	

(A) - (B) - (C) - (D) - Correspondence with the specific flush-mounted box - see accessories page.

IP SYSTEM | CATALOGUE | 27

- Numeric or alphanumeric codes for residents

Enter the settings menu with a specific code for maintenance and for managing the settings (e.g. backlight brightness, ring volume, speaker volume, button volume, screensaver time). Possibility to upload customized screensavers using the configuration software. The entrance panel

can be PoE (power over Ethernet) powered, or directly powered using power supply 375005. **Flush mounted installation using the dedicated box (B)-375006.** 

impact



### THE MAIN DEVICES

**PREMIUM INDOOR** UNITS

10inch TOUCH DISPLAY

7inch TOUCH DISPLAY

STANDARD **INDOOR** UNITS

7inch TOUCH DISPLAY









	373001	373003	373002	373004
Touch screen colour video	•	•	•	•
Handsfree	•	•	•	•
Finishes / Colours	Grey	Grey	Grey	Grey
Display	LCD 10inch	LCD 10inch	LCD 7inch	LCD 7inch
Indoor camera	•		•	
Answering machine	•	•	•	•
Alarm management	•	•	•	•
SOS function	•	•	•	•
Door lock release	•	•	•	•
Entrance panel camera activation	•	•	•	•
Intercom	•	•	•	•
Integration with Home+Securityapp	•	•	•	•
Audio messages	•	•	•	•
Type of installation	Wall mounted	Wall mounted	Wall mounted	Wall mounted







	373005	373006	373007
Touch screen colour video	•	•	•
Handsfree	•	•	•
Finishes / Colours	Black	Champagne Gold	Mirror
Display	LCD 7inch	LCD 7inch	LCD 7inch
Indoor camera			
Answering machine	•	•	•
Alarm management	•	•	•
SOS function			
Door lock release	•	•	•
Entrance panel camera activation	•	•	•
Intercom	•	•	•
Integration with Home + Security app	•	•	•
Audio messages	•	•	•
Type of installation	Wall mounted	Wall mounted	Wall mounted







373002





373001

**VIDEO INDOOR UNIT** 

#### 373001 10" touch display premium indoor unit with internal camera and SOS pushbutton.

From the touch display, it is possible to answer the call, open the lock, call the other apartments and the guard station, view call and alarm logs, leave audio messages, receive messages form the guard station, adjust the settings (e.g. brightness, screensaver, backgrounds and ringtone) and view date/time information. Alarm management can be easily integrated thanks to 8 pre-arranged dedicated contacts. The integration with the Onvif IP cameras allows to view the IP cameras of the apartment and the common areas from the indoor unit. The specific integration also allows control of the lift. It is possible to associate the video indoor unit to the Home + Security App (available for Android and iOS). The App allows to use functions such as: receiving calls, door lock release, display of the event timeline and activation of the entrance panel. With the Home + Security App, it is also possible to manage the products of the Legrand Connected Security range (outdoor and indoor cameras, door and window sensors, indoor siren, smoke detector). This allows you to quickly and easily create a Smart security system. The indoor unit can be PoE (power over Ethernet) powered, or directly powered using power supply 375005. Wall mounted using the supplied bracket.

#### 373002

#### 7" touch display premium indoor unit with internal camera and SOS pushbutton.

From the touch display, it is possible to answer the call, open the lock, call the other apartments and the guard station, view call and alarm logs, leave audio messages, receive messages form the guard station, adjust the settings (e.g. brightness, screensaver, backgrounds and ringtone) and view date/time information. Alarm management can be easily integrated thanks to 8 prearranged dedicated contacts. The integration with the Onvif IP cameras allows to view the IP cameras of the apartment and the common areas from the indoor unit. The specific integration also allows control of the lift. It is possible to associate the video indoor unit to the Home + Security App (available for Android and iOS). The App allows to use functions such as: receiving calls, door lock release, display of the event timeline and activation of the entrance panel. With the Home + Security App, it is also possible to manage the products of the Legrand Connected Security range (outdoor and indoor cameras, door and window sensors, indoor siren, smoke detector). This allows you to quickly and easily create a Smart security system. The indoor unit can be PoE (power over Ethernet) powered, or directly powered using power supply 375005. Wall mounted using the supplied bracket.

#### Item

373003

#### **VIDEO INDOOR UNIT**

10" touch display premium indoor unit with SOS pushbutton. From the touch display, it is possible to answer the call, open the lock, call the other apartments and the guard station, view call and alarm logs, leave audio messages, receive messages form the guard station, adjust the settings (e.g. brightness, screensaver, backgrounds and ringtone) and view date/time information. Alarm management can be easily integrated thanks to 8 pre-arranged dedicated contacts. The integration with the Onvif IP cameras allows to view the IP cameras of the apartment and the common areas from the indoor unit. The specific integration also allows control of the lift. It is possible to associate the video indoor unit to the Home + Security App (available for Android and iOS). The App allows to use functions such as: receiving calls, door lock release, display of the event timeline and activation of the entrance panel. With the Home + Security App, it is also possible to manage the products of the Legrand Connected Security range (outdoor and indoor cameras, door and window sensors, indoor siren, smoke detector). This allows you to quickly and easily create a Smart security system. The indoor unit can be PoE (power over Ethernet) powered, or directly powered using power supply 375005. Wall mounted using the supplied bracket.

#### 373004

7" touch display premium indoor unit with SOS pushbutton. From the touch display, it is possible to answer the call, open the lock, call the other apartments and the guard station, view call and alarm logs, leave audio messages, receive messages form the guard station, adjust the settings (e.g. brightness, screensaver, backgrounds and ringtone) and view date/time information. Alarm management can be easily integrated thanks to 8 prearranged dedicated contacts. The integration with the Onvif IP cameras allows to view the IP cameras of the apartment and the common areas from the indoor unit. The specific integration also allows control of the lift. It is possible to associate the video indoor unit to the Home + Security App (available for Android and iOS). The App allows to use functions such as: receiving calls, door lock release, display of the event timeline and activation of the entrance panel. With the Home + Security App, it is also possible to manage the products of the Legrand Connected Security range (outdoor and indoor cameras, door and window sensors, indoor siren, smoke detector). This allows you to quickly and easily create a Smart security system. The indoor unit can be PoE (power over Ethernet) powered, or directly powered using power supply 375005. Wall mounted using the supplied bracket.





373005

373006

373007

#### **VIDEO INDOOR UNIT**

#### 373005 7" touch display standard indoor unit, black finishing.

From the touch display, it is possible to answer the call, open the lock, call the other apartments and the guard station, view call and alarm logs, leave audio messages, receive messages form the guard station, adjust the settings (e.g. brightness and ringtone) and view date/time information. Alarm management can be easily integrated thanks to 8 pre-arranged dedicated contacts. The integration with the Onvif IP cameras allows to view the IP cameras of the apartment and the common areas from the indoor unit. The specific integration also allows control of the lift. It is possible to associate the video indoor unit to the Home + Security App (available for Android and iOS). The App allows to use functions such as: receiving calls, door lock release, display of the event timeline and activation of the entrance panel. With the Home + Security App, it is also possible to manage the products of the Legrand Connected Security range (outdoor and indoor cameras, door and window sensors, indoor siren, smoke detector). This allows you to quickly and easily create a Smart security system. The indoor unit can be PoE (power over Ethernet) powered, or directly powered using power supply 375005. Wall mounted using the supplied bracket.

### 7" touch display standard indoor unit, champagne gold

From the touch display, it is possible to answer the call, open the lock, call the other apartments and the guard station, view call and alarm logs, leave audio messages, receive messages form the guard station, adjust the settings (e.g. brightness and ringtone) and view date/time information. Alarm management can be easily integrated thanks to 8 pre-arranged dedicated contacts. The integration with the Onvif IP cameras allows to view the IP cameras of the apartment and the common areas from the indoor unit. The specific integration also allows control of the lift. It is possible to associate the video indoor unit to the Home + Security App (available for Android and iOS). The App allows to use functions such as: receiving calls, door lock release, display of the event timeline and activation of the entrance panel. With the Home + Security App, it is also possible to manage the products of the Legrand Connected Security range (outdoor and indoor cameras, door and window sensors, indoor siren, smoke detector). This allows you to quickly and easily create a Smart security system. The indoor unit can be PoE (power over Ethernet) powered, or directly powered using power supply 375005. Wall mounted using the supplied bracket.

#### **VIDEO INDOOR UNIT**

#### 373007

7" touch display standard indoor unit, mirror finishing. From the touch display, it is possible to answer the call, open the lock, call the other apartments and the guard station, view call and alarm logs, leave audio messages, receive messages form the guard station, adjust the settings (e.g. brightness and ringtone) and view date/time information. Alarm management can be easily integrated thanks to 8 pre-arranged dedicated contacts. The integration with the Onvif IP cameras allows to view the IP cameras of the apartment and the common areas from the indoor unit. The specific integration also allows control of the lift. It is possible to associate the video indoor unit to the Home + Security App (available for Android and iOS). The App allows to use functions such as: receiving calls, door lock release, display of the event timeline and activation of the entrance panel. With the Home + Security App, it is also possible to manage the products of the Legrand Connected Security range (outdoor and indoor cameras, door and window sensors, indoor siren, smoke detector). This allows you to quickly and easily create a Smart security system. The indoor unit can be PoE (power over Ethernet) powered, or directly powered using power supply 375005. Wall mounted using the supplied bracket.

#### **la legrand** LIVE THE ADVANTAGE

375009

#### **GUARD STATION AND ACCESSORIES - CATALOGUE**

#### **ACCESSORIES - CATALOGUE**

375002













348204



348205





Guard station with 10" touch display and handset. From the touch display, it is possible to: answer and transfer calls, view call logs, release the locks, monitor IP cameras installed in common areas, monitor and process alarms. From the setting menu, it is possible to adjust the guard station settings, like volume and display brightness, and carry out functionality and network tests. Quick and scheduled absence can be activated to transfer the call to another guard station or to apartments if needed. The guard station can be PoE (power over Ethernet) powered, or directly powered using power supply 375005.

#### ACCESSORIES

375001

375000

Server DES (Door Entry System) including configuration and management software must be installed in the building under the VLAN network of the IP door entry system. The configuration software must be used to create, configure and update the entire installation. The software can be used to create the topology; entrance panels, guard station and indoor units are associated to the corresponding position in an easy and quick way using a scan tool. It also allows the programming of access control tools such as: RFID badges, card, fingerprint and face recognition. The software is also used to: program access control for new residents, view alarm logs, send messages to indoor units, upload advertisements and screensavers and synchronize time/date details on all devices.



Reader for programming card and badges for building access control. Compatible with RFID badges 348200 to ..06 available in different colors. Programming and associating badges to residents requires the use of the configuration software.

#### 375004

for building access control. Registering and associating the residents' fingerprints requires the use of the configuration software.

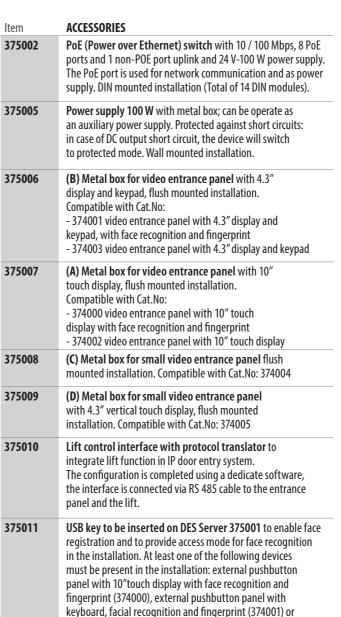
Reader for programming fingerprints

	TRANSPONDER BADGE KEYS	Pack
348200	Black	10
348201	<ul><li>Red</li></ul>	10
348202	• Green	10
348203	<ul><li>Blue</li></ul>	10
348204	<ul><li>Orange</li></ul>	10
348205	• Grey	10
348206	<ul><li>Yellow</li></ul>	10











375005

375006

375007



Small pushbutton panel with 4.3 "touch display (374005).

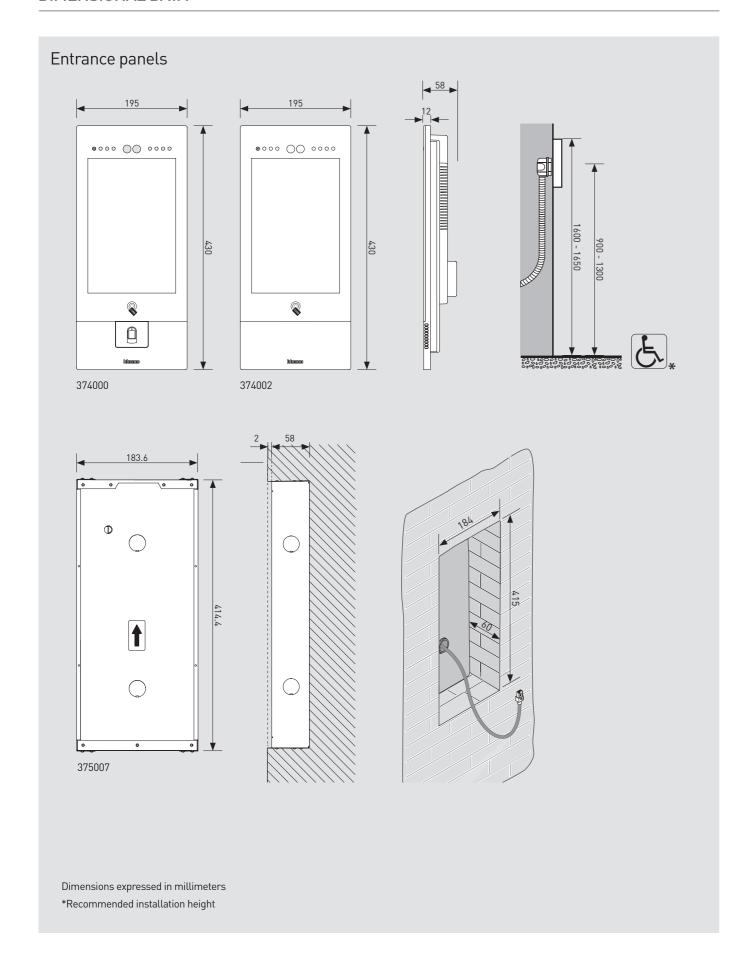


375008

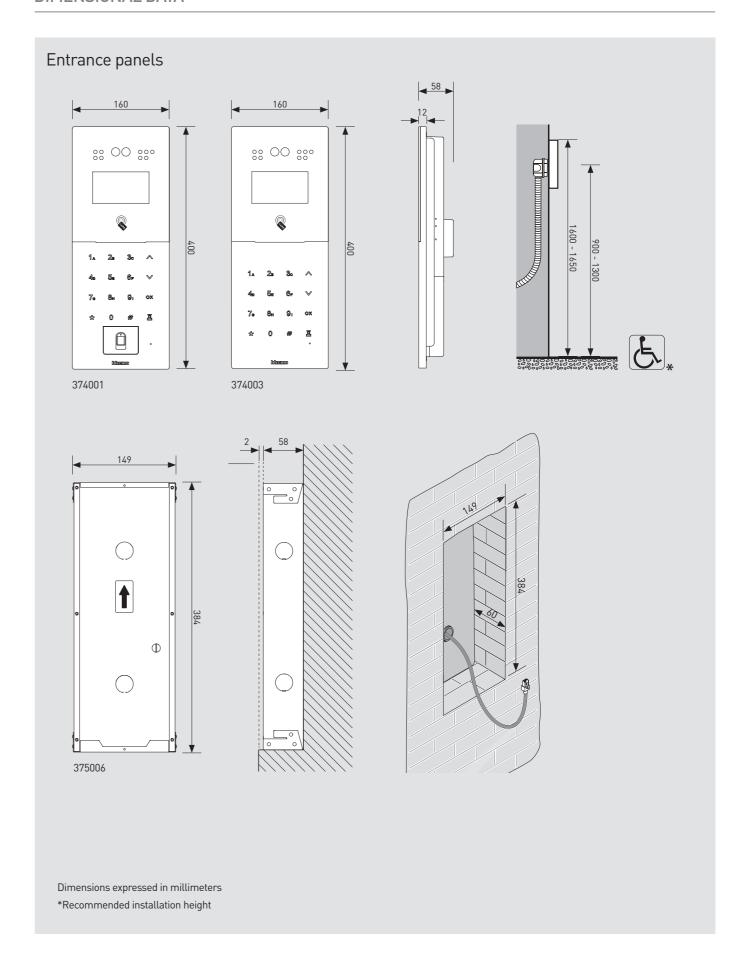
IP SYSTEM | CATALOGUE | 33 → LEGRAND.CO.IN

## LIVE THE ADVANTAGE

#### **DIMENSIONAL DATA**

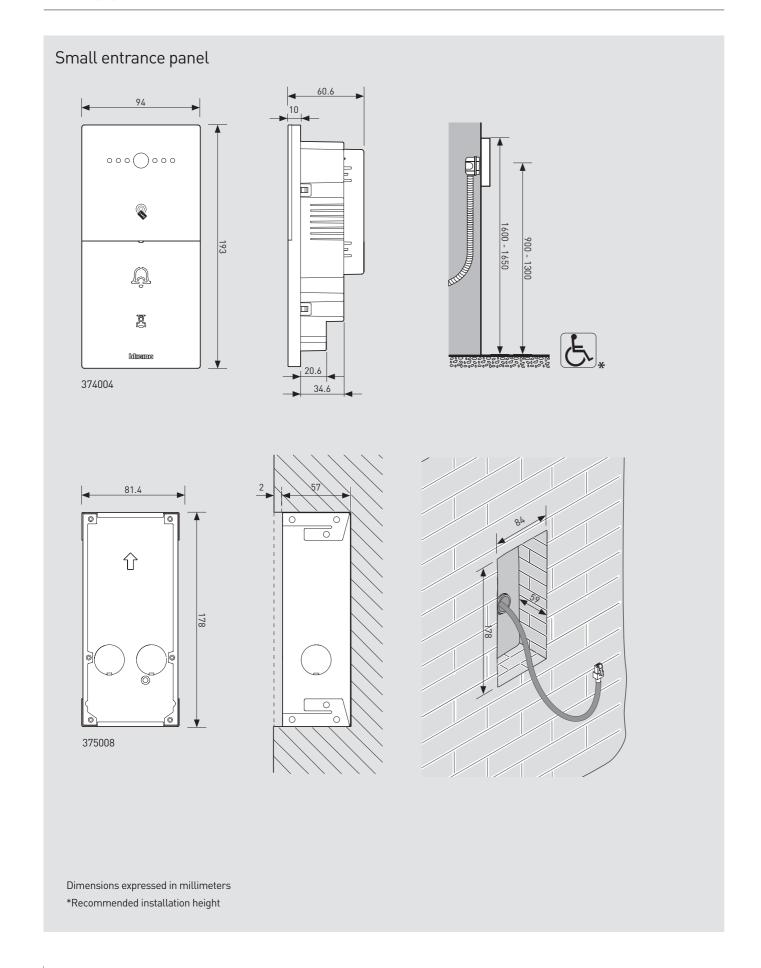


#### DIMENSIONAL DATA

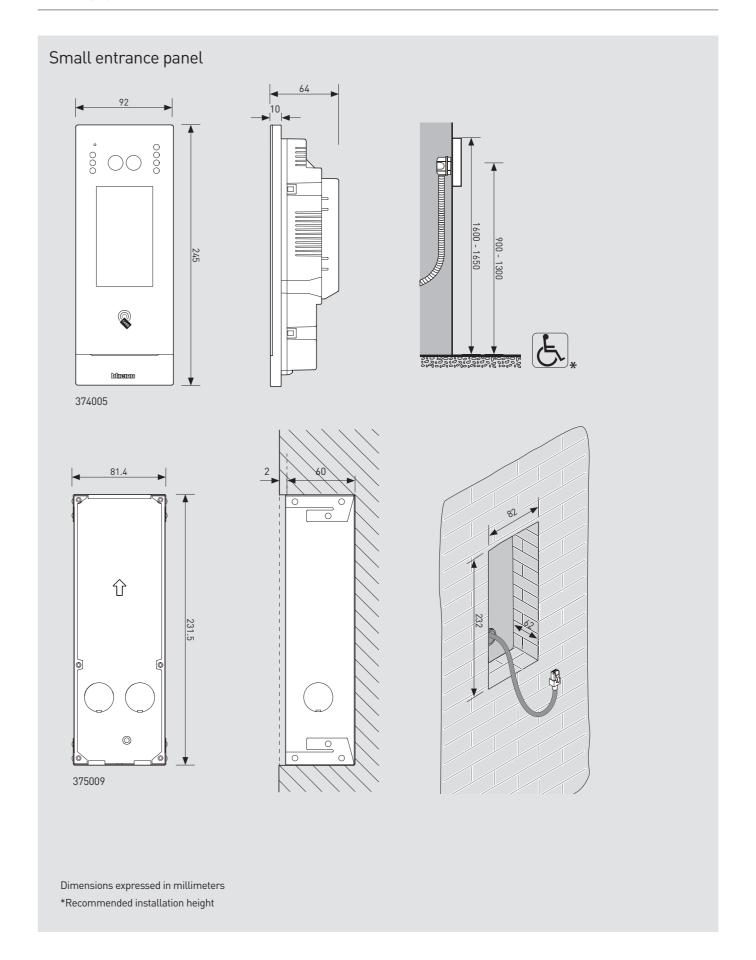


## LIVE THE ADVANTAGE

#### **DIMENSIONAL DATA**



#### DIMENSIONAL DATA

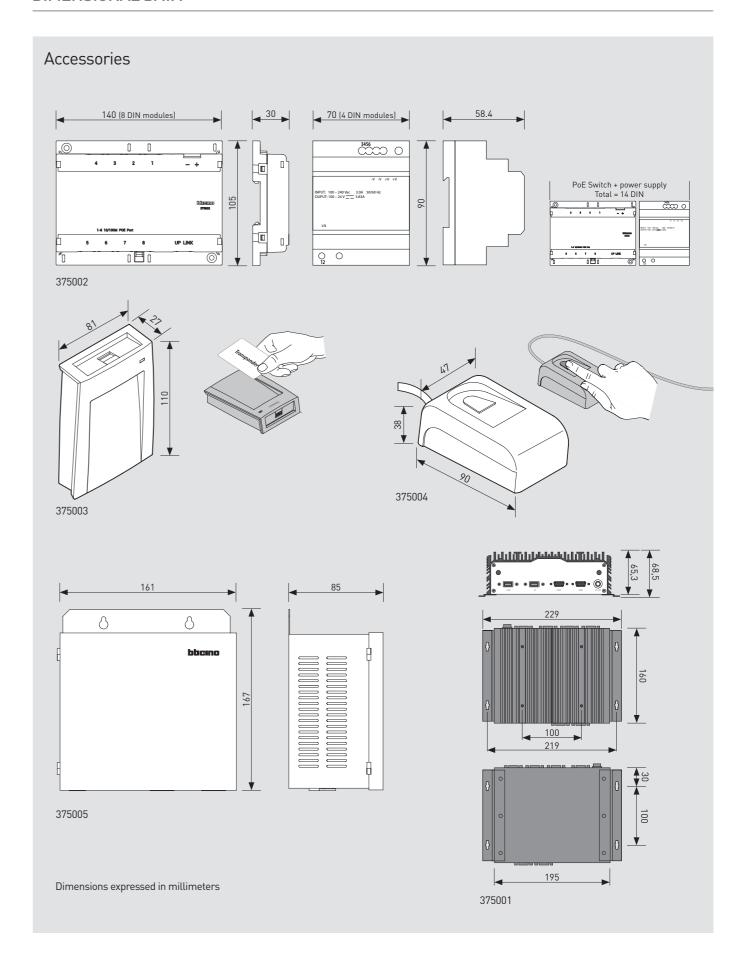


## LIVE THE ADVANTAGE

#### **DIMENSIONAL DATA**

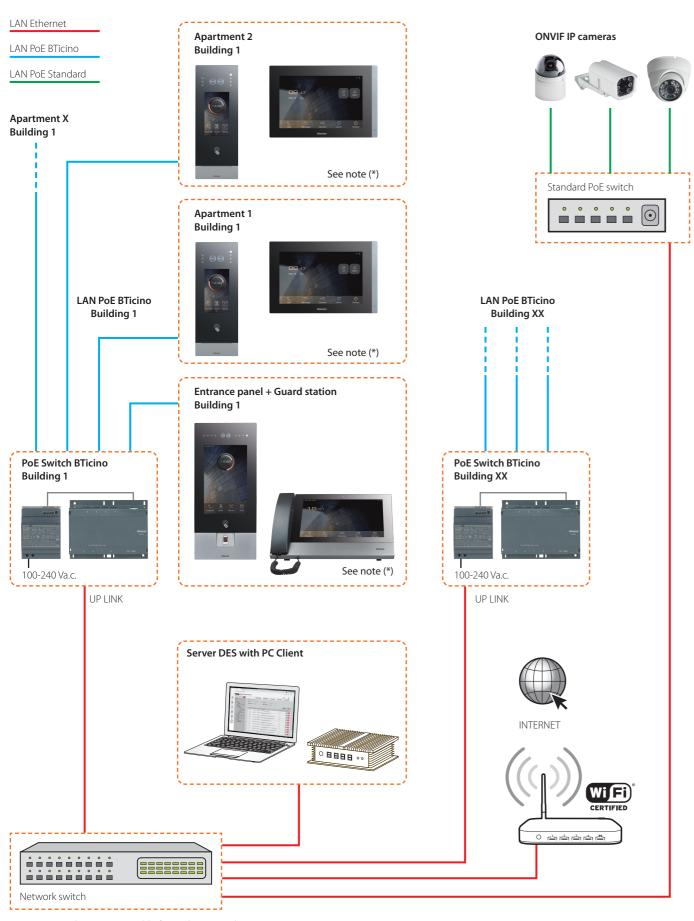
# Indoor units 373001 - 373003 373002 - 373004 122 373005 - 373006 - 373007 Dimensions expressed in millimeters \*Recommended installation height 375000

#### DIMENSIONAL DATA

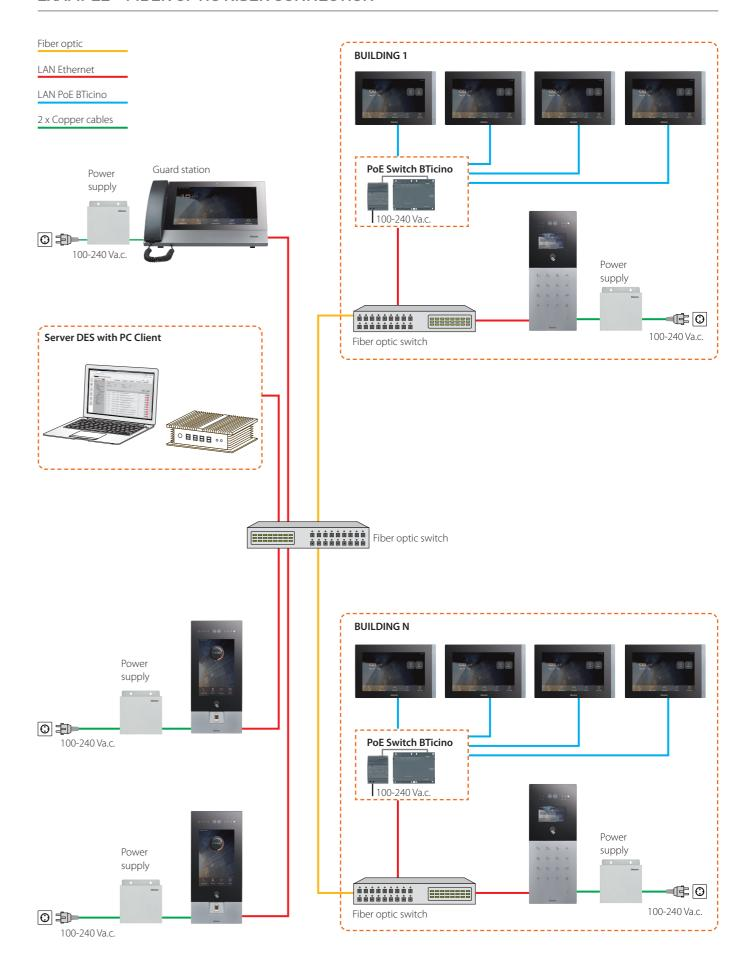




#### **EXAMPLE - SYSTEM ARCHITECTURE**



#### **EXAMPLE - FIBER OPTIC RISER CONNECTION**



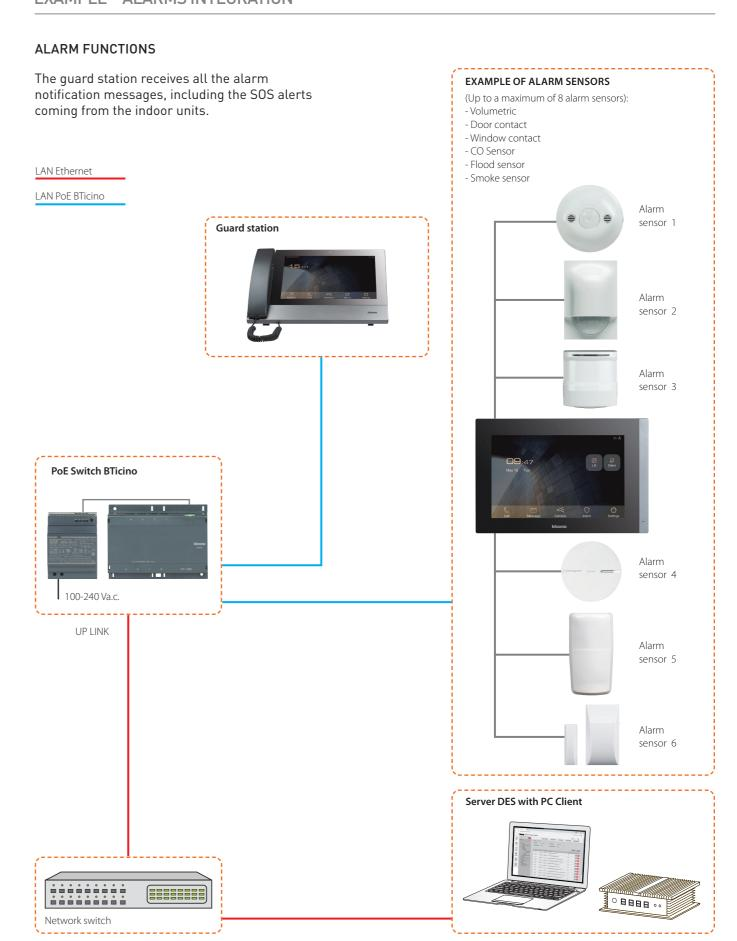


#### **EXAMPLE - INTERCOM FUNCTION**

note (\*): provide a PoE LAN cable for each BTicino device.

## INTERCOM FUNCTIONS audio intercom between indoor units: APARTMENT 2 - FLOOR 1 - of different apartments (same building or different buildings) - inside the same apartment LAN Ethernet LAN PoE BTicino LAN PoE PoE Switch BTicino **Building 1** See note (\*) **APARTMENT 1 - FLOOR 1** 100-240 Va.c. See note (\*) UP LINK **Guard station** See note (\*) Server DES with PC Client

#### **EXAMPLE - ALARMS INTEGRATION**



#### **EXAMPLE - LIFT CONTROL INTEGRATION**

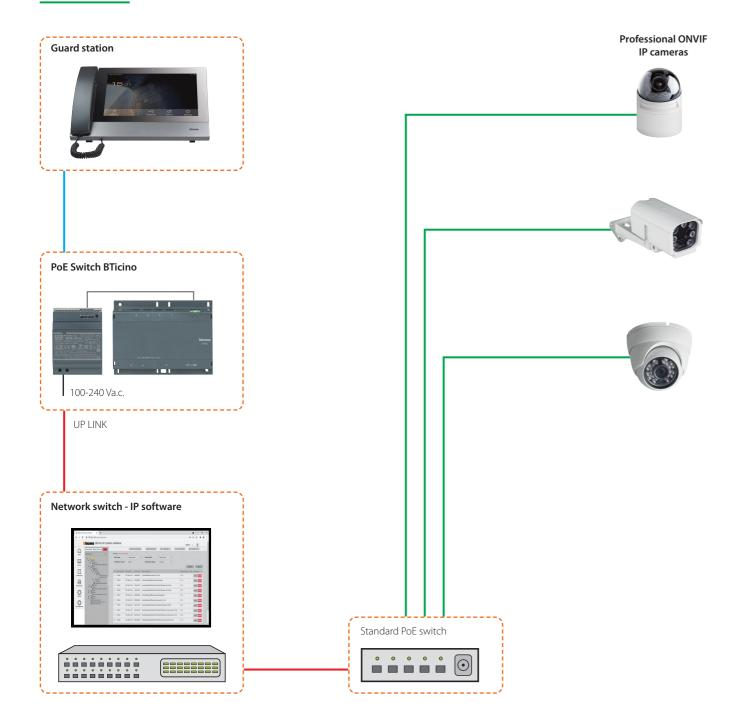
## LIVE THE ADVANTAGE

## Professional ONVIF IP camera models from different manufacturers can be selected using the IP Software

LAN Ethernet

LAN POE BTicino

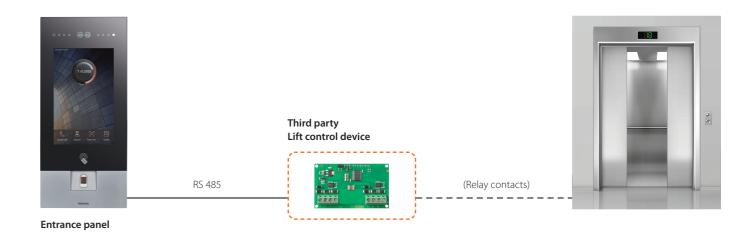
LAN POE Standard



#### Lift control integration can be performed in 2 different ways

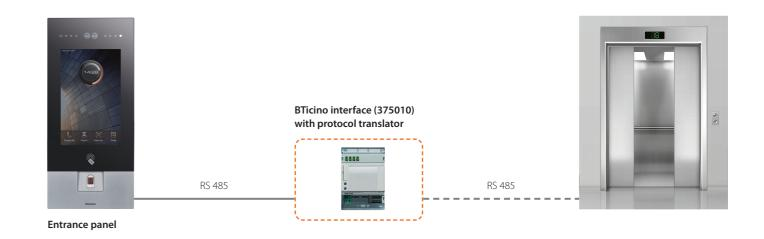
#### ENTRANCE PANEL THIRD PARTY LIFT CONTROL DEVICE

BTicino only provides the lift control protocol for communicating the floor number based on the called apartment. The installer must provide the elevator controller and translate the protocol into a specific command for relays.



#### BTICINO (375010) LIFT CONTROL INTERFACE WITH PROTOCOL TRANSLATOR


The lift control interface must be configured using the dedicated software and selecting the lift brand and model. The entrance panel generates the information relating to which apartment has been called, the interface translates it according to the lift brand and model protocol and sends the information to the lift.



44 P SYSTEM CATALOGUE 45

 DEGRAND.CO.IN

#### NOTE





#### **Head offices**

61 & 62, 6th Floor, Kalpataru Square, Kondivita Road, Off Andheri-Kurla Road, Andheri (E), **MUMBAI** - 400 059.

Tel.: (022) 3041 6200 Fax: (022) 3041 6201 Website : www.legrand.co.in

#### Regional sales offices

B-225, 4th Floor, Okhla Industrial Area, Phase -1, **NEW DELHI** - 110020.

Tel.: (011) 3990 2200, 2699 0046, (011) 2699 0028 / 29 / 30 / 31

Fax: (011) 2699 0047 NOW

- Bhakta Towers, 2<sup>nd</sup> & 3<sup>rd</sup> Floor, Plot No. KB 22, Sector-III, Saltlake, **KOLKATA** - 700 098. Tel.: (033) 4021 3535
- C/203, Corporate Avenue, Atul Projects, Near Mirador Hotel, Chakala, Andheri - Ghatkopar Link Road Andheri - (E), MUMBAI - 400 099. Tel.: (022) 6230 1000 NOVAL
- Ferozes Manor, Situated at 58 Hospital Road, Shivaji Nagar, **BANGALORE** – 560 001. Tel.: (080) 80682 20000 NOVAL
- Prestige Phoenix, 1st Floor, Next to Lifestyle Building, Begumpet, Hyderabad, TELANGANA - 50001 NOVAL

#### **Branch offices**

- Unit No. 203, Tower B Bestech Business Towers, Sector-66, Mohali, **CHANDIGARH** - 160 017. Tel.: (0172) 5019 008 NOVAL
- Building No-128, Mansarovar Link Road, Gopalpura Bypass, Mohan Nagar, Near Ridhi Sidhi Flyover, **JAIPUR** - 302018 Tel.: 0141-2208665 NOV
- 209-A, 2<sup>nd</sup> Floor, Cyber Heights, Opp. Indira Gandhi Pratishthan, Vibhuti Khand, Gomti Nagar, **LUCKNOW** - 226 010. Tel.: (0522) 431 9316 NOVA
- 10. 202 & 203, Sunrise, Forum 100, Burdwan Compound, Lalpur, **RANCHI** - 834 001. Tel.: (651) 660 5400
- **11.** A 101-102, Mondeal Heights, Besides Novotel Hotel, Sarkhej Gandhinagar Highway (S G Highway), **AHMEDABAD** – 380 015. Tel.: (079) 6134 0555 NOV
- 12. 8th Floor, Pinnacle Park Avenue, Opp. Law College, Law College Road Next To German Bakery, Shivaji Nagar, **PUNE** - 411004. Tel.: (020) 6729 5601 / 600 NOVAL
- 13. Plot No.95, 2<sup>nd</sup> Floor, Shreyash Heights, VIP Road, Ramdaspeth, NAGPUR 440 010. Tel.: [0712] 2440 900
- 14. 10 B, Prestige Center Court, Office Block, Vijaya Forum Mall, #183,N.S.K. Salai, Vadapalani, CHENNAI 600 026. Tel.: [044] 6612 2800 NOVAL
- **15.** J. B. Manjooran Estate, Door No. 50/1107 A9, 3<sup>rd</sup> Floor, Bye Pass Junction, Edappally, **COCHIN** – 682 024. Tel.: (0484) 6604 700 NOVAL
- 16. 204-205, Megapolis Square, 579, M G Road, INDORE – 452 001 Tel.: (0731) 4999 891
- 17. MF-2, Datta's Lords House, Jammi Chettu Street, Mogalrajapuram, **VIJAYAWADA** – 520 010. Tel.: (0866) 248 2393/6393

- 18. Plot No. 359, Saheed Nagar, 2nd Floor **BHUBANESWAR** - 751 007. Tel.: (0674) 254 0623
- 19. Unit 1 & 2, Vijay Park, Main Chakrata Road, **DEHRADUN**- 248 001. Uttarakhand. Tel.: (0135) 661 6100 NOVAL
- 20. House No. 97, Ground Floor, Rajgarh Main Road, Opp. City Heart Nursing Home, **GUWAHATI** – 781 007.

#### Area offices

- 21. Cabin No. 9, 2nd Floor, Madhok Trade Centre, Madhok Complex, Ferozpur Road, **LUDHIANA** – 141 001. Tel.: (0161) 277 0301
- 22. 94, Udham Singh Sarani, Ground Floor, Ashrampara, **SILIGURI** – 734 001. Tel.: (353) 264 1067
- 23. A-207, Universal Business Center. Near Madhuvan Circle. L.P. Savani Road, Adajan, **SURAT** - 395 009 Tel.: (0261) 263 3861 NOVAL
- 24. Aparna Towers, 1st Floor, 2/3, Bypass Road, **MADURAI** - 625 010. Telefax: (0452) 230 8414
- 25. 43-9-205, 3rd Floor, Plot No. 10, Subbalakshmi Nagar, Opp. More Super Market, VISAKHAPATNAM - 530 016. Tel.: (0891) 273 5652 / 2739363
- 26. B-5, 1st Floor, Thirumalai Towers, 723, Avanashi Road, **COIMBATORE** – 641 018. Tel.: (0422) 668 3200
- 27. 515 & 516, Gera Imperium Grand, Patto centre, Panjil **GOA** – 403 001. NOVAL

#### Technical assistance from Legrand

Telephonic technical assistance for selection of products, technical information, guidance, wiring diagrams and estimation is now made available to you at each Regional Office. Contact the Technical Officer of Legrand at the following telephone numbers

New Delhi: Tel.: (011) 2699 0028, 3990 2200 : Tel.: (033) 4021 3535 / 36 Kolkata Mumbai : Tel.: (022) 6230 1000 : Tel.: (044) 6612 2800 Chennai

Hyderabad: Tel.: (040) 4567 1717 For other places, contact the nearest Regional / Branch / Area offices

customer.care@legrand.co.in







